SANITARY FITTINGS

IN STAINLESS STEEL

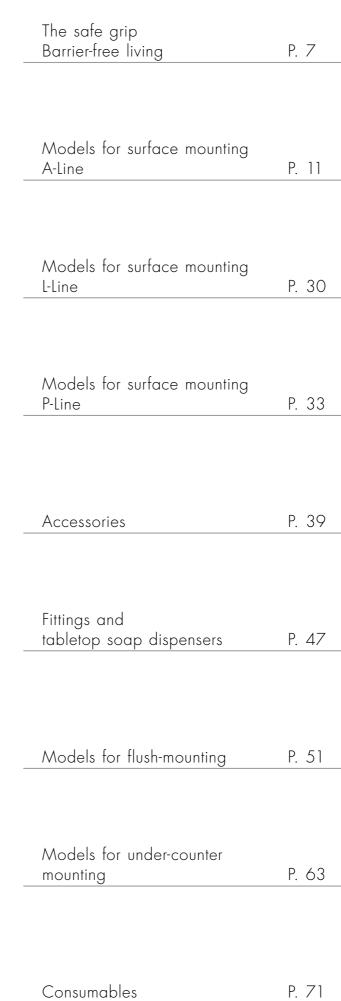
COMPLETE RANGE




WAGNER _____EWAR



IS WHAT GIVES VALUE AND CURRENCY TO THOUGHTS **ARTHUR SCHOPENHAUER**





Wagner-EWAR -Our standards Being close to the market and reacting fast Our experienced employees come to offer are prerequisites for success. Our in-house these stalwart advantages of working for us, production ensures that we can offer this which through their excellent technical underflexibility. This enables us to guarantee a high standing and continuous training, ensure that level of quality and to keep delivery times we are always one step ahead. It also means In any case, from the planning stage to impleextremely short. that our products are often considered the mentation, you will always have an authoritaprecursors of innovative solutions. tive and dedicated partner at your side.

Wagner-EWAR -**Our material**


Stainless steel, as its name suggests, is a high-grade material. On the one hand it excels through its durability and robustness and on the other hand through its timeless appearance.

The stainless steel, has been exclusively processed by us, material number AISI 304, also known as chrome nickel steel 18/10, also boasts the enjoyable property of absorbing light and colours from the environment and reflecting them back again. This means that stainless steel devices can be easily integrated into almost every room where they also set standards.

Stainless steel, unlike most other materials, meets the increasingly stringent hygiene requirements: The surfaces feature durable mechanical and chemical resistance and can be easily and efficiently cleaned.

This makes stainelss steel the ideal combination of longevity, functionality and stylish aesthetics in satin or polished finishes.





EWAR - Our sanitary equipment programme

The programme captivates us with its carefully considered complement of design and functionality. The quality of our products convinces users right down to the last detail.

Continuous improvements to products and exact processing guarantee the utmost hygiene: easily accessible corners, welded edges and simultaneously avoiding unnecessary attached parts and notches provide you with the necessary security.

> Even in day-to-day work our devices can be easily and quickly cleaned, easily filled or emptied. Last but not least, stainless steel ensures that the pleasure you gain from Wagner-EWAR products will be long-lasting.


Wagner-EWAR -**Our clients**

Our work is tailored to the requests, ideas and visions of architects, planners and interior designers and therefore also to those of their clients and contractors.

We advise and inform about the different designs, combination options and installation variations in public and commercial buildings such as airports, exhibition halls, schools and universities, hotels and restaurants, banks and insurance companies, council buildings and local authorities and sports centres etc.

"The secure handle" programme for barrierfree living also offers applications for clinics, care centres and in the wellness field.

We meet our clients' high standards where quality, functionality and design are concerned.



THE SAFE GRIP BARRIER-FREE LIVING





Grab handels, support rails, shower curtain rails, seats

- satin finish, grab handles and support handles also available with structured
- handles and seats have been TÜV/GS tested and CE designated



Contents (no image)

BA 260 Corner basket

220 x 47 x 160 mm brass, chrome-plated

BA 270 Straight basket 265 x 87 x 123 mm

brass, chrome-plated

BA 044 Shower curtain ring

grey plastic

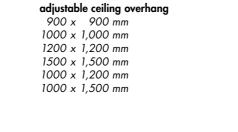
BA 030 Showerhead holder

- brass, chrome-plated
- continously adjustable

BA 300 Adjustable mirror 600 x 540 x 90 mm

BA 300

- in stainless steel highly polished
- tilt angle continuously adjustable
- adheres to Austrian Ö-Norm standard, B 1600 and B 160001
- ** can also be manufactured in adherence to the Ö-Norm in size 1,000 x 1,000 mm



BF 640

BA 270

BF 680 Corner shower curtain rail with

BF 680



BF 600



BF 600 Grab handle

300 mm 400 mm 500 mm 600 mm 1,000 mm

BF 620 Angled grab rail with shower riser

BF 620

left or right (see photo) version 1100 x 600 mm left 1100 x 600 mm right

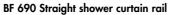


BF 601 Shower rail with shower riser

600 mm 800 mm 1,000 mm 1,100 mm



BF 690



900 mm 1,000 mm 1,200 mm 1,500 mm

BF 650 Shower grab rail

(no image) 700 x 700 mm 800 x 800 mm 900 x 900 mm

BF 660 Wall-floor support rail

(no image) 850 x 850 mm right 900 x 900 mm right 850 x 850 mm left 900 x 900 mm left

BF 640 Shower grab rail with shower riser

shower rail 1,150 mm

left (see photo) or right version 700 x 700 x 1,150 mm left* 700 x 700 x 1,150 mm right* 800 x 800 x 1,150 mm left 800 x 800 x 1,150 mm right 900 x 900 x 1,150 mm left 900 x 900 x 1,150 mm right





BA 220





BA 210

BA 250 Backrest for toilet seat 575 x 180 x 140 mm

- with black surface, removable
- incl. 500 mm rail

BA 200 Removable folding seat 430 x 470 x 580 mm

- for hooking into Wagner-EWAR shower grab rails or angled grab
- brass, chrome-plated overhang
- maximum 130 kg load

BA 220 Fixed backrest for folding seat

380 x 180 x 30 mm

- with black surface
- removable for cleaning

BA 210 Fixed folding seat 460 x 180 x 435 mm

- for wall mounting
- brass, chrome-plated overhang
- maximum 130 kg load











BF 630 Angled grab rail 135°

Right (see photo) or left versions

BF 630 Angled grab rail 45°

BF 611

BF 611 Support rail

Wall plate 90 x 250 mm with concealed fixings

500 mm long

600 mm long

700 mm long

850 mm long

Right (see photo) or left versions

BF 620 Angled grab rail 90° 650 x 350 mm or

750 x 400 mm

Left version (see photo) or right

BF 670



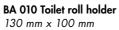
BF 670 Hinged support rail

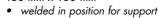
600 mm long 700 mm long 850 mm long*

* adheres to Austrian Ö-Norm standard, B 1600 and B 160001

Wall plate 90 x 250 mm

Contents (no image)





- handles
- secured against random unrolling

BA 020 Flush and call device

68 x 108 x 71 mm

- for assembly on support handle
 compatible with 868.4 Mhz flush

BA 063 Flush device for large and small volume of water

68 x 108 x 71 mm

- for assembly on support handle
 compatible with 868.4 Mhz flush systems

BA 017 Pre-installed fixing plate with cover

90 x 250 x 6 mm

for retrofitting a support rail or hinged support rail

All handles tested according to DIN 12182 by:





MODELS FOR **SURFACE MOUNTING**

A-LINE L-LINE



A-Line Soap dispensers

- available in satin and polished finishes
- hinged for refilling
- single-handed operation, drip-free soap pump



WP 103 **WP 105 WP 107**

WP 101 WP 101-1 WP 102 WP 102-1 WP 101e

WP 102e





WP 102 Liquid soap dispenser

80 x 298 x 120 mm

- capacity: 950 ml soap bottle
- lockable

dispenser 80 x 298 x 120 mm

- lockable

Sensor-liquid soap dispenser 90 x 257 x 120 mm

- capacity: 500 ml soap bottle
- lockable

Foam soap dispenser 80 x 298 x 120 mm

- capacity: 400-ml bottle soapconcentrated lather
- lockable

Liquid soap dispenser 148 x 148 x 120 mm

- capacity: 1000-ml soap with fixed soap tank
- lockable

Liquid soap dispenser 70 x 170 x 90 mm

- capacity: 200-ml soap with fixed soap tanklockable

WP 101 Liquid soap dispenser

70 x 270 x 110 mm

WP 101-1 Liquid soap

70 x 270 x 120 mm

• capacity: 700 ml soap with fixed soap tank

• capacity: 500 ml soap bottle

lockable

dispenser

lockable

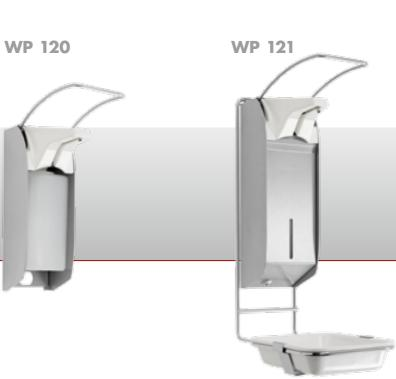
WP 102-1 Liquid soap

• capacity: 1100 ml soap with fixed soap tank

Sensor-Liquid soap dispenser 90 x 298 x 120 mm

- capacity: 950 ml soap bottle

lockable



Disinfectant dispenser 80 x 245 x 220 mm

- for a 500 ml disinfectantbottle
- image without accessories: receptacle for WP 120, cover plate in stainless steel lockable WP 120

Disinfectant dispenser 92 x 290 x 225 mm

- for a 1000 ml disinfectantbottle
- image with accessories: receptacle for WP 121, cover plate in stainless steel lockable WP 121

A-Line disinfectant dispenser

- half open housing made out of stainless steel, satin finished
- universal usage
- elbow operation, bracket distance 225 mm
- adjustable pump

Models for surface mounting 13 12 www.wagner-ewar.de **A-Line**

A-Line Paper towel dispensers

- available in satin and polished finishes
- lockable
- devices hinged for refilling











Paper towel dispenser 298 x 448 x 120 mm

- capacity: approx. 750 paper towels
- lockable

Paper towel dispenser 298 x 298 x 120 mm

- capacity: approx.
 500 paper towels
- lockable

WP 1100

A-Line

Hot air hand dryer, electronic touch-free

paper roll dispensers

• satin finished with tapered glossy surface IIID at the bottom



WP 1300





WP 118



Tissue dispenser for Kleenex® boxes 269 x 122.5 x 76 mm

• for 1 Kleenex® box

Hot air hand dryer

298 x 396 x 150 mm

- contact-free, HF radar sensor technology
- low noise developmentdrying time 30 s factory setting
- power rating 2000 W

Electronic touch-free paper roll dispenser

350 x 448 x 210 mm

- capacity: 1 paper roll
 contact-free, capacitive sensor technology
 residual roll function
- paper length and idle time adjustable

WP 1300 transformer-operated WP 1301 battery-operated

Electronic touch-free paper roll dispenser

350 x 580 x 210 mm

- capacity: 1 paper roll + 1
- reserve roll

 contact-free, capacitive sensor technology
 • residual roll function
- paper length and idle time adjustable

WP 1400 transformer-operated WP 1401 battery-operated



A-Line Waste bins and sanitary waste bins, waste baskets



Waste bin 298 x 598 x 140 mm

- capacity: approx. 12 litreswith mesh basket
- with hinged lid
- lockable



Waste bin 448 x 598 x 120 mm

- capacity: approx. 16 litreswith mesh basketwith hinged lid

- lockable



Waste bin 298 x 448 x 170 mm

WP 126

- capacity: approx. 23 litreswith fabric standbag



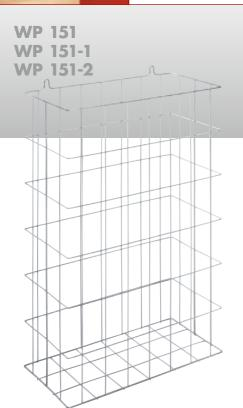
WP 152

298 x 598 x 190 mm

- capacity: approx. 34 litreswith fabric standbag
- Waste bin 400 x 600 x 250 mm

WP 183

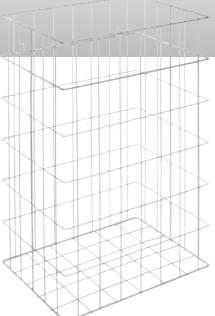
capacity: approx. 60 litreswith fabric standbagwith 4 rubber feet



Waste basket 400 x 600 x 200 mm

• capacity: approx. 48 litres

WP 151, chrome-plated WP 151-1, stainless steel WP 151-2, plastic powder coating **WP 150** WP 150-1 WP 150-2



Waste basket 400 x 600 x 300 mm

• capacity: approx. 72 litres

WP 150, chrome-plated WP 150-1, stainless steel WP 150-2, plastic powder coating WP 180



Waste bin 298 x 598 x 308 mm

- capacity: approx. 36 litreswith removable mesh basket
- with 2 hinged flapswith 4 rubber feet
- lockable

WP 181



Waste bin 298 x 598 x 308 mm

- capacity: approx. 36 litreswith removable mesh basket
- open at top
- with 4 rubber feet
- lockable



A-Line

16 www.wagner-ewar.de

17

A-Line Sanitary waste bins

- available in satin and polished finishes
- with plastic hygiene insert





Hygiene waste bin 220 x 250 x 115 mm

- with sanitary bag dispenser, on the side
- capacity: approx. 5 litreswith hinged lid



WP 179

Hygiene waste bin 200 x 250 x 115 mm

- capacity: approx. 5 litreswith hinged lid



WP 137



Hygiene waste bin 298 x 448 x 120 mm

- with dispenser for paper sanitary bags
 capacity: approx. 5 litres
 with hinged lid
 lockable



WP 177-1



Hygiene waste bin 220 x 344 x 115 mm

- insertion sluice as visual
- with sanitary bag dispenser, on the side
- capacity: approx. 5 litreswith hinged lid

WP 179-1



Hygiene waste bin 200 x 344 x 115 mm

- insertion sluice as visual
- capacity: approx. 5 litreswith hinged lid

WP 177-2



Hygiene waste bin 300 x 398 x 155 mm

- with sanitary bag dispenser, on the side
- capacity: approx. 12 litreswith hinged lid

WP 179-2



Hygiene waste bin 300 x 398 x 155 mm

- capacity: approx. 12 litreswith hinged lid

Models for surface mounting **A-Line**

A-Linie Nappy changer

- available in satin finish
- available in horizontal and vertical versions
- table surface molded made of grey Polypropylen
- easy to open and to close with assistance from a maintance free, pneumatic cylinder
- TÜV-certified



Stainless steel mirror

WP 601-604

WP 601 Dimensions 600 x 600 mm WP 603 Dimensions 800 x 400 mm WP 604 Dimensions 700 x 500 mm

highly polished stainless steel mirror



Nappy changer 910 x 576 x 135 mm

WP 2015

Nappy changer 540 x 946 x 135 mm

WP 2115

WP 550 WP 550e WP 550-5



Combination paper towel and soap dispenser

400 x 298 x 120 mm

- capacity: approx. 500 paper towels
- capacity: WP 550: 500 ml soap bottle WP 550e: Sensor-soap dispenser with 500 ml soap bottle

WP 550-5: 400 ml foam soap

lockable



Mirror cupboard 450 x 450 x 130 mm

- cut glass mirror to be handled as a door
- with built-in paper towel and soap dispenser
- capacity: approx.
 500 paper towels
- capacity: WP 600: 950 ml soap bottle

WP 600e: Sensor-soap dispenser with 950 ml soap bottle WP600-5: 400 ml foam soap concentrate

lockable

Contents: Lighting set (no image)



Mirror cupboard 600 x 600 x 130 mm

- cut glass mirror to be handled as a door
- with built-in paper towel and soap dispenser
- capacity: approx. 750 paper towels
- capacity: WP 650e: 950 ml soap bottle
 WP 650e: Sensor-soap dispenser
 with 950 ml soap bottle

WP 650-5: 400 ml foam soap

concentrate lockable

Contents: Lighting set (no image)



Models for surface mounting **A-Line**



WP 510

WP 510e WP 510-1 WP 510-5

- **Combinations** • available in satin and polished finishes
- dispensers hinged for refilling
- waste bins with mesh basket
- capacity: 11 litres with hinged lid
- lockable

A-Line



capacity: approx.
 250 paper towels

• capacity:
WP 510: 950 ml soap bottle
WP 510e: Sensor-soap dispenser
with 950 ml soap bottle
WP 510-1: 1100 ml fixed soap tank
WP 510-5: 400 ml foam soap concentrate







capacity: approx.
 250 paper towels

Combination paper towel dispenser and waste bin 298 x 1048 x 120 mm



A-Line Combinations

- available in satin and polished finishes
- dispensers hinged for refilling
- waste bins with mesh basket capacity: 32 litres
- waste deposited from top
- lockable



WP 5115



WP 5015



Combination paper towel dispenser and waste bin 298 x 1048 x 220 mm

- capacity: approx.250 paper towelscapacity: 32 litres

Combination paper towel dispenser and waste bin 298 x 1198 x 220 mm

- capacity: approx.500 paper towelscapacity: 32 litres

Combination paper towel dispenser and waste bin 298 x 1198 x 220 mm

- capacity: approx.500 paper towelscapacity: 32 litres

WP 5125

Models for surface mounting A-Line



Combination paper towel, soap dispenser and waste bin* 448 x 1198 x 220 mm

- capacity: approx.
 500 paper towels
- soap dispenser with single-handed, drip-free soap pump
- capacity: 950 ml soap bottlewith mesh basket, capacity: approx. 48 litres

Combination paper towel, soap dispenser and waste bin* 448 x 1198 x 220 mm

- capacity: approx.
 500 paper towels
- soap dispenser with single-handed, drip-free
- soap pump
 capacity: 950 ml soap bottle
 with mesh basket,
- capacity: approx. 48 litres

Combination electronic touch-free paper roll dispenser and waste bin 448 x 1348 x 220 mm

- capacity: 1 paper roll
 contact-free, capacitive sensor technology
 residual roll function
- paper length and idle
- time adjustable
 with mesh basket, capacity: approx. 48 litres

Combination paper towel dispenser, soap dispenser and waste bin* 448 x 1348 x 320 mm

- capacity: approx. 750 paper towels
- soap dispenser with single-handed, drip-free
- soap pump
 capacity: 950 ml soap bottle
 with mesh basket,
- capacity: approx. 72 litres

Combination paper towel dispenser, soap dispenser and waste bin* 448 x 1348 x 320 mm

- capacity: approx.
 750 paper towels
- soap dispenser with single-handed, drip-free soap pump
 capacity: 950 ml soap bottle
 with mesh basket,
- capacity: approx. 72 litres

* Also available upon request with sensor-liquid soap dispenser or foam soap dispenser

27

Models for surface mounting 26 www.wagner-ewar.de **A-Line**

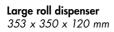
A-Line WC products



WP 164 WP 169 WP 162



WP 168



- for 1 large roll
- secured against random unrolling
 hinged for refilling
 lockable

Toilet roll holder 353 x 350 x 120 mm

- for 4 toilet rolls
- replacement rolls automically drop down
 hinged for refilling
 lockable

Toilet roll holder 148 x 348 x 150 mm

- for 2 toilet rolls replacement roll automatically drops down
 • hinged for refilling
- lockable

Toilet paper sheet dispenser 120 x 298 x 120 mm

- capacity: 2 x 250 single sheets
- hinged for refillinglockable

Toilet brush set 148 x 448 x 120 mm

 full metal housing with stainless steel cup and handle on the inside of the door

WP 148





Toilet roll storage dispenser 120 x 680 x 130 mm Toilet roll holder

- for 5 toilet rolls
- replacement rolls automically drop down open at the top

140 x 110 x 90 mm

- lockable



• for 1 toilet roll

WP 149



Double toilet roll holder 240 x 110 x 90 mm

- for 2 toilet rolls
- lockable



WP 119



Wet wipe toilet paper dispenser

172 x 79 x 135 mm

- for 1 customary wet wipe toilet paper boxwith hinged lid



Sanitary bag dispenser 100 x 130 x 25 mm

- for 1 hygiene bag boxhinged for refilling

WP 156-1 Sanitary bag dispenser (no image) 100 x 170 x 25 mm



Sanitary bag storage container 298 x 148 x 100 mm

• for paper sanitary bags

for 1 hygiene bag boxhinged for refillinglockable

Models for surface mounting A-Line

29

L-Line Soap dispensers, paper towel dispensers, waste bins

- full metal housing of stainless steel, satin finished
- conical front with vertical deep curve
- quadratic opening "full" indicator
- dispensers lockable and hinged for refilling





Paper towel dispenser 298 x 448 x 130 mm

capacity: approx.
 750 paper towels



L 113



Paper towel dispenser 298 x 298 x 130 mm

capacity: approx.
 500 paper towels

L 109



L 109e



Liquid soap dispenser 148 x 298 x 130 mm

- capacity: 950 ml soap bottle
 single-handed operation, drip-free soap pump

Sensor-liquid soap dispenser 148 x 298 x 130 mm

- capacity: 950 ml soap bottledrip-free soap pump



- **Waste bin** 298 x 598 x 140 mm
- capacity: approx. 12 litreswith mesh basket
- lockable



Waste bin 298 x 448 x 180 mm

• capacity: approx. 24 litres



Waste bin 298 x 598 x 180 mm


• capacity: approx. 32 litres

Models for surface mounting L-Line



L 186

L 184



Waste bin 298 x 448 x 180 mm

• capacity: approx. 24 litres

Waste bin 298 x 598 x 180 mm

• capacity: approx. 32 litres

L 182



Waste bin 298 x 598 x 197 mm

capacity: approx. 30 litresrounded front

MODELS FOR **SURFACE MOUNTING**

P-LINE



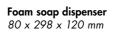


P-Line Soap dispensers

- full metal housing of stainless steel, satin finished
- housing with rounded vertical corners
- dispensers hinged for refilling



PP 103



- capacity: 400-ml bottle foam soap concentratelockable

PP 17

PP 107





• capacity: 200-ml soap with fixed soap tank



Liquid soap dispenser 70 x 172 x 90 mm

- capacity: 200-ml soap with fixed soap tank
 lockable



PP 101



Liquid soap dispenser 80 x 248 x 120 mm

- capacity: 700-ml soap with fixed soap tanklockable

Liquid soap dispenser 80 x 298 x 120 mm

- capacity: 1100-ml soap with fixed soap tank
 lockable


PP 102

Models for surface mounting P-Line

35

P-Line Waste bins

- full metal housing of stainless steel, satin finished
- housing with rounded vertical corners



Waste basket 400 x 600 x 250 mm

- capacity: approx. 60 litres
- with fabric standbag

PP 111

Paper towel dispenser 265 x 298 x 120 mm

PP 113

capacity: approx.500 paper towelslockable

PP 13



PP 108

Paper towel dispenser 265 x 175 x 120 mm

- capacity: approx. 250 paper towels
- lockable



Waste bin 298 x 448 x 170 mm

- capacity: approx. 23 litres
- with fabric standbag



Waste bin 298 x 598 x 190 mm

- capacity: approx. 34 litreswith fabric standbag



Waste bin 298 x 598 x 250 mm

- capacity: approx. 45 litreswith fabric standbag

PP 115

Paper towel dispenser

265 x 448 x 120 mm

capacity: approx.750 paper towelslockable



Paper towel dispenser 230 x 298 x 90 mm

- capacity: approx.
 500 narrowly folded (max. 85 mm) paper towels
- lockable

Paper towel dispenser 298 x 298 x 120 mm

- capacity: approx.
 500 paper towels
- open at the top

P-Line Paper towel dispensers

- full metal housing of stainless steel, satin finished
- housing with rounded vertical corners
- dispensers hinged for refilling

Models for surface mounting P-Line

P-Line Accessories

• made of stainless steel solid turned

PC 222

PC 215



Reserve paper roll holder diameter 45 x 80 mm

• for 1 toilet roll

Mini hook

diameter 45 x 36 mm

PC 250



Toilet roll holder 144 x 107 x 36 mm

- for 1 toilet rollL-shaped



Toilet brush set 110 x 410 x 115 mm

- with stainless steel handle and exchangeable brush head
 cup made of Polypropylene
 front panel with rounded horizontal corners



ACCESSORIES



Accessories

- made of stainless steel solid turned
- available in satin and highly polished finishes
- theft-deterrent wall-mounting









Toilet roll holder 135 x 110 x 66 mm

• for 1 toilet roll

L-shaped





Double toilet roll holder 260 x 110 x 66 mm

- for 2 toilet rolls
- L-shaped

Toilet roll holder 150 x 92 x 40 mm

- for 1 toilet roll
- U-shaped



AC 211



Ashtray 125 x 89 x 45 mm

• tray diameter 89 mm





AC 221

Toilet brush set 97 x 430 x 129 mm

- with stainless steel handle and exchangeable brush head
 with top overhang
 cup height 130 mm



Toilet brush set 97 x 380 x 129 mm

- with stainless steel handle and exchangable brush head
 cup height 130 mm

41 40 www.wagner-ewar.de Accessories

AC 222

AC 214

Mini hook

diameter 16 x 22 mm



AC 215

Single hook diameter 45 x 36 mm

AC 216



Double hook diameter 45 x 45 mm

AC 270



Soap shell 125 x 89 x 45 mm

• tray diameter 89 mm



Reserve paper roll holder diameter 40 x 80 mm

• for 1 toilet roll

Double reserve toilet roll holder diameter 40 x 233 x 110 mm

• for 2 toilet rolls

AC 225-2

AC 225-3



Triple reserve toilet roll holder diameter 45 x 333 x 110 mm

• for 3 toilet rolls

AC 230-232



Towel Rail

AC 230 axis dimension for assembly 300 mm AC 231 axis dimension for assembly 450 mm AC 232 axis dimension for assembly 600 mm

Accessories

made of stainless steel solid turned
available in satin and highly polished finishes

• theft-deterrent wall-mounting

42 www.wagner-ewar.de

Accessories

Pictograms

- made of 2 mm stainless steel
- available in satin finishes
- for glueing or screwing
- basic format 120 x 120 mm

AC 494/495

AC 490/491



• available in satin finishes

Pictograms

• for glueing

AC 425

• basic format 70 x 30 mm



AC 470/471

AC 494 "Shower" pictogram, for glueing for glueing

AC 495 "Shower" pictogram, for screwing (no image)



AC 490 "Kitchen" pictogram,

AC 491 "Kitchen" pictogram, for screwing (no image)



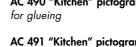
AC 460 "First aid" pictogram, for glueing

AC 461 "First aid" pictogram, for screwing (no image)



AC 470 "Cloakroom" pictogram, for glueing

AC 471 "Cloakroom" pictogram, for screwing (no image)









AC 426 "Paper" pictogram

AC 400/401



AC 404/405



AC 410/411



AC 420/421



AC 421 "Child" pictogram, for screwing (no image)

AC 422/423



AC 422 "Baby changing room"

pictogram, for glueing



AC 430/431

AC 430 "Barrier-free"

for glueing

AC 440/441



AC 450/451



AC 400 "Man" pictogram, for glueing

AC 401 "Man" pictogram, for screwing (no image)

AC 404 "WC" pictogram, for glueing

AC 405 "WC" pictogram, for screwing (no image)

AC 410 "Lady" pictogram, for glueing

AC 411 "Lady" pictogram, for screwing (no image)

AC 420 "Child" pictogram, for glueing

> AC 423 "Baby changing room" pictogram, for screwing (no image)

pictogram,

AC 431 "Barrier-free" pictogram, for screwing (no image) AC 440 "No smoking" pictogram, for glueing

AC 441 "No smoking" pictogram, for screwing (no image)

AC 450 "Smoking" **pictogram,** for glueing

AC 451 "Smoking" pictogram, for screwing (no image)

45 44 www.wagner-ewar.de Accessories

AC 217



Wall-mounted door buffer with hook diameter $45 \times 76 \text{ mm}$

AC 218



Wall-mounted door buffer diameter 45 x 110 mm

AC 219



Wall-mounted door buffer diameter 16 x 26 mm



AC 227



Floor door stop diameter 40 x 40 mm

• with rubber ring

AC 228



Floor door stop diameter 40 x 26 mm

with rubber ring



FITTINGS AND TABLETOP SOAP DISPENSERS



Fittings and tabletop soap dispensers


- from solid turned stainless steel
- available in satin and highly polished finishes
- for building into vanity units
- combinable with many Wagner-EWAR models
- soap dispenser, top fillable
- single-handed operation,
- drip-free soap pump

 500 ml soap bottle invisible under table



- design: Normal pressure
 overhang 120 mm
 upon request: 14 cm long lever





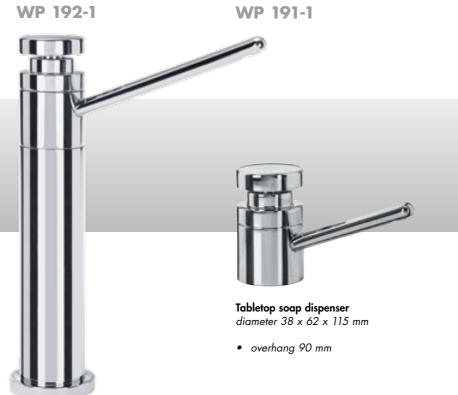




Tabletop soap dispensers

- brass, chrome-plated
- for building into vanity units
- combinable with many Wagner-EWAR models
- top fillable
- single-handed operation, drip-free
- 500 ml soap bottle invisible under table





Tabletop soap dispenser diameter 38 x 208 x 160 mm

• overhang 130 mm



MODELS FOR **FLUSH-MOUNTING**



Tabletop soap dispenser diameter 45 x 63 x 125 mm

• overhang 90 mm

Tabletop soap dispenser diameter 50 x 82 x 160 mm

- overhang 130 mmlockable



50 www.wagner-ewar.de

51

Models for flushmounting Paper towel dispensers, soap dispensers, hot air hand dryer, WC products

- available in satin and polished finishes
- dispensers hinged for refilling
- soap dispensers with single-handed operation, drip-free soap pump
- lockable

WP 208 WP 208e



WP 208: Liquid soap dispenser WP 208e: Sensor-liquid soap dispenser (no image) 148 x 448 x 120 mm

• capacity: 950 ml soap bottle

WP 106



Liquid soap dispenser 148 x 148 x 120 mm

- capacity: 1000-ml soap
- with fixed soap tank

WP 194



Panel mounted soap dispenser 40 x 220 x 40 mm

 with suction tube to connect with soap tank on site

WP 167



Toilet roll holder 148 x 348 x 150 mm

- for 2 toilet rolls
- replacement roll automatically drops down
- hinged for refilling
- lockable

WP 157



Toilet roll holder 163 x 170 x 100 mm

- for 1 toilet roll
- with integrated mounting frame

WP 138



Hygiene waste bin 298 x 598 x 120 mm

- with integrated dispenser for paper sanitary bags
 • capacity: approx. 5 litres
- with plastic sanitary containerwith hinged lid

WP 506



Electronic touch-free paper roll dispenser

350 x 484 x 210 mm

- capacity: 1 paper roll
 contact-free, capacitive sensor technology
 residual roll function
 paper length and idle time adjustable

WP 1310 transformer-operated WP 1311 battery-operated



Toilet brush set 148 x 448 x 120 mm

• full metal housing with stainless steel cup and handleon the inside of the door

Models for flushmounting Paper towel dispensers, soap dispensers, hot air hand dryer, WC products

- available in satin and polished finishes
- dispensers hinged for refilling
- soap dispensers with single-handed operation, drip-free soap pump
- lockable

WP 1310 **WP 1311**



Electronic touch-free paper roll dispenser

350 x 484 x 210 mm

- capacity: 1 paper roll
- contact-free, capacitive sensor technology
- residual roll function
- paper length and idle time adjustable

WP 1310 transformer-operated WP 1311 battery-operated

WP 114



Paper towel dispenser 298 x 298 x 120 mm

• capacity: approx. 250 paper towels

WP 112



Paper towel dispenser 298 x 448 x 120 mm

• capacity: approx. 500 paper towels

WP 1410 WP 1411



Electronic touch-free paper roll dispenser

350 x 580 x 210 mm

- capacity: 1 paper roll + 1 reserve roll
 contact-free, capacitive sensor technology
- residual roll function
- paper length and idle time adjustable

WP 1410 transformer-operated WP 1411 battery-operated



Waste bin 298 x 898 x 220 mm

- capacity: approx. 32 litres
- with mesh basket

WP 1200



Hot air hand dryer 298 x 396 x 150 mm

- contact-free, HF radar sensor technology
- low noise development
 drying time 30 s factory setting
 power rating 2000 W

WP 134



Waste bin

298 x 598 x 120 mm

- capacity: approx. 11 litreswith mesh basket
- with hinged lid

Models for combinations

- available in satin and polished finishes
- lockable



WP 501 **WP 530**



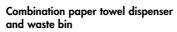
Combination paper towel dispenser and waste bin

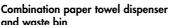
298 x 645 x 164 mm

- capacity: approx. 250 paper towels
- waste bin with mesh basket capacity: approx. 11 litreswith hinged lid

298 x 898 x 120 mm

- capacity: approx. 250 paper towels
- hinged for refilling
- with mesh basket,
- capacity: approx. 11 litres
- with hinged lid





- capacity: approx. 500 paper towels
 - hinged for refilling

298 x 1048 x 120 mm

WP 540

- with mesh basket,
- capacity: approx. 11 litres

 with hinged lid

Combination paper towel dispenser and waste bin



Combination paper towel dispenser, soap dispenser and waste bin 298 x 1348 x 120 mm

- dispenser hinged for refillingcapacity: approx. 250 paper towels

• capacity:
WP 500: 950 ml soap bottle
WP 500e: Sensor-soap dispenser
with 950 ml soap bottle
WP 500-1: 1100 ml fixed soap tank

WP 500-5: 400 ml foam soap

- with mesh basket,
- capacity: approx. 11 litres

 with hinged lid

57 56 www.wagner-ewar.de Models for flush-mounting



WP 5110

WP 5120





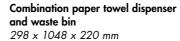
- capacity: approx. 250 paper towels
- with mesh basket, capacity: approx. 7 litres
 waste deposited from top

Combination paper towel dispenser and waste bin

- capacity: approx. 750 paper towels
- with mesh basket,
- capacity: approx. 13 litres

 waste deposited from top





- capacity: approx.250 paper towelswith mesh basket,
- capacity: 32 litres
 waste deposited from top



Combination paper towel dispenser and waste bin 298 x 1198 x 220 mm

- capacity: approx.500 paper towelswith mesh basket,
- capacity: 32 litres
- waste deposited from top



capacity: 32 litres
• waste deposited from top

9

0

WP 5410







WP 5720













Combination paper towel, soap dispenser and waste bin* 448 x 1198 x 220 mm

- capacity: approx.
 500 paper towels
- soap dispenser with single-handed, drip-free
- soap pump
 capacity: 950 ml soap bottle
- with mesh basket, capacity: approx. 48 litres

Combination paper towel, soap dispenser and waste bin* 448 x 1198 x 220 mm

- capacity: approx.500 paper towelssoap dispenser with single-handed, drip-free
- soap pump

 capacity: 950 ml soap bottle

 with mesh basket, capacity: approx. 48 litres

Combination electronic touch-free paper roll dispenser and waste bin 448 x 1348 x 220 mm

- capacity: 1 paper roll
 contact-free, capacitive sensor technology
 residual roll function
 paper length and idle time
- adjustable
- with mesh basket, capacity: approx. 48 litres

Combination paper towel, soap dispenser and waste bin* 448 x 1348 x 320 mm

- capacity: approx.750 paper towelssoap dispenser with
- single-handed, drip-free
- soap pump

 capacity: 950 ml soap bottle
- with mesh basket, capacity: approx. 72 litres

Combination paper towel, soap dispenser and waste bin* 448 x 1348 x 320 mm

- capacity: approx.
 750 paper towels
 soap dispenser with single-handed, drip-free
- soap pump
 capacity: 950 ml soap bottle
 with mesh basket, capacity: approx. 72 litres

* Also available upon request with sensor-liquid soap dispenser or foam soap dispender

60 www.wagner-ewar.de

Models for flush-mounting

Nappy changer for flush-mounting

- available in satin finish
- available in horizontal and vertical
- table surface molded made of grey Polypropylen
- easy to open and to close with assistance from a maintance free, pneumatic cylinder
- TÜV-certified









Nappy changer 900 x 566 x 135 mm



MODELS FOR

UNDER-COUNTER MOUNTING





Models for undercounter mounting Paper towel dispensers, waste bins,

- available in satin and polished finishes
- front operation
- combinable with many Wagner-EWAR models

WP 165 WP 166

combinations

Paper towel dispenser 298 x 148 x 310 mm

WP 170

- capacity: approx. 500 paper towels
- extendable for refilling
- lockable

WP 135

WP 136

Waste bin

WP 139

298 x 448 x 310 mm

- capacity: approx. 18 litreswith mesh basket
- with hinged lid
- lockable

WP 146-1

WP 159-1

Assembly example: Combination of WP 170 and WP 139

298 x 596 x 310 mm

• capacity: approx. 500 paper towels • extendable for refilling

Combination paper towel dispenser

- with mesh basket,
- capacity: approx. 18 litres
 with hinged lid

and waste bin

WP 520

- lockable
- optional: Off-floor installation with console

Combination paper towel dispenser and waste bin

298 x 645 x 164 mm

WP 511

- capacity: approx. 250 paper towels
- hinged for refilling
- with mesh basket, capacity: approx. 11 litres

 with hinged lid
- lockable
- optional: Free-standing installation on stainless steel base



WP 165 Paper towel dispenser 326 x 173 x 164 mm

WP 166 Paper towel dispenser (no image) 298 x 148 x 164 mm

- capacity: approx. 250 paper towelshinged for refilling
- lockable

WP 136 Swing flap with mounting frame 326 x 173 x 10 mm

WP 135 Swing flap with mounting frame (no image) 298 x 148 x 10 mm

Waste disposal frame 148 x 298 x 20 mm

Waste disposal ring diameter 150 x 20 mm



Models for under-counter mounting



Models for undercounter mounting Waste bins

• available in satin or polished finishes (not L 188 / L 190)

• waste deposited from top



WP 196

WP 197

WP 198

L 188

Waste bin

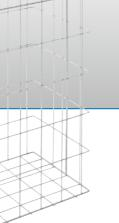
298 x 448 x 297 mm

with mounting

capacity: approx. 35 litresrounded front, perforated


L 190





Waste basket, chrome plated 350 x 600 x 250 mm

• capacity: approx. 52,5 l



Waste basket, chrome plated 350 x 500 x 250 mm

• capacity: approx. 44 l



Waste bin 298 x 450 x 510 mm

- capacity: approx. 43 litreswith mesh basket
- lockable



Waste bin

298 x 450 x 510 mm

- capacity: approx. 43 litreswith mesh basketperforated conical doorlockable

WP 199



Siphon cover diameter 121 x 268 mm

with fitting springs



WP 188



Waste bin

298 x 448 x 300 mm

• capacity: approx. 40 litres

Models for under-counter mounting

Models for undercounter mounting Paper towel dispensers, waste disposal flaps

- available in satin or polished finishes
- top operation

WP 117 WP 154-1 WP 154 WP 158-1



Paper towel dispenser 200 x 300 x 185 mm

- for building into vanity unitcapacity: approx. 250 paper
- dispenser top fillable through tilting housing flap

Waste disposal flap 300 x 235 x 30 mm

- for building into vanity unitself-closing by counterweight




Waste disposal flap 170 x 235 x 30 mm

- for building into vanity unitself-closing by counterweight



- for building into vanity unitself-closing by counterweight



WP 159



Waste disposal ring diameter 150 x 100 mm

• for building into vanity unit

WP 145



Waste disposal frame 170 x 170 x 100 mm

• for building into vanity unit

Models for mounting behind mirror or in cabinet

- WP 174 and WP 176 for mounting behind fixed mirror refilling from the bottom
- WP 173 and WP 175 for mounting behind a cabinet door refilling from the top







WP 174e WP 174e-2



Soap dispenser behind mirror

- dispenser can be pulled out underneath
- single-handed operation, drip-free soap pump
- · capacity:

WP 174: 200 ml fixed soap tank WP 174-1: 700 ml fixed soap tank WP 174-2: 950 (500) ml soap bottle

WP 174-5: 400 ml foam soap concentrate

Sensor-soap dispenser behind mirror

- dispenser can be pulled out underneath for refilling

WP 174e: 200 ml fixed soap tank WP 174e-2: 950 (500) ml soap bottle (no image)



Paper towel dispenser for mounting in cabinet 298 x 298 x 111 mm

WP 175

• capacity: approx. 500 paper towels

Paper towel dispenser behind mirror $298 \times 360 \times 120 \text{ mm}$

- capacity: approx. 500 paper towels
- dispenser can be pulled out underneath for refilling

WP 176

 minimum height over vanity unit 160 mm

WP 173 WP 173-1 WP 173-2 WP 173-3 WD 173-5



WP 173e WP 173e-1

Soap dispenser for mounting in cabinet

- single-handed operation, drip-free soap pump
- capacity:
- 950 (500) ml soap bottle WP 173-1: 200 ml fixed soap tank
- (no image) WP 173-2: 700 ml fixed soap tank
- (no image) WP 173-3: 1100 ml fixed soap tank
 - (no image)
- WP 173-5: 400 ml foam soap concentrate (no image)

Sensor-soap dispenser for mounting in cabinet

- drip-free soap pump
- capacity:
- WP 173e: 950 (500) ml soap bottle WP 173e-1: 200 ml fixed soap tank

(no image)

CONSUMABLES

Liquid soap dispensers for disposable soap bottles, foam soap dispensers, paper towels dispensers and combinations are always initially filled with liquid soap or one package of paper towels. With the P-Line only foam soap dispensers are delivered with a first fill.



Name	ID number
Paper towels, Ewadry-premium two-play, 100% cellulose, white, V-folding, 25 x 23 cm. • 40 packages of 150 paper towels/box	923 501
Liquid soap Ewaderm soft Biologically degradable, environmentally friendly, dermatologically and allergologically tested. 12 bottles of 500 ml/box 12 bottles of 950 ml/box	950 594 950 595
Liquid soap Ewaderm sept Biologically degradable, environmentally friendly, dermatologically and allergologically tested, excellent reducing effect against bacteria, fungi and yeast infections. With high quality, moisturising and skinenhancing substances. Odorless, pH value lightly acidic 12 bottles of 950 ml/box	921 685
Closing cap for 950 ml soap bottle, for refilling disposable bottles, 10 pieces	950 597
Liquid soap Ewaderm soft, 10 litre bundle	921 920
Liquid soap Ewaderm sept, 10 litre bundle	923 433
Foam soap concentrate for foam dispensers, 12 bottles of 400 ml/box	950 599

Name	ID number
Sanitary bags for WP 156 + WP 17 10 packs of 30 bags 50 packs of 30 bags	923 528 923 529
Fabric standbags for waste bins WP 182, Size 240 x 280 x 575 mm • 3 pieces	929 000
for waste bins PP/WP 126, Size 160 x 280 x 425 mm • 3 pieces	922 920
for waste bins PP 151 + WP 183 Size 235 x 380 x 590 mm • 3 pieces	922 921
for waste bins PP/WP 152, Size 180 x 280 x 575 mm • 3 pieces	922 922
EWAR-Stainless steel care cleaner 500 ml bottle with spray nozzle	950 521

71 70 www.wagner-ewar.de Consumables

www.wagner-ewar.de



EWAR 08/14 www.zetb.de 065_098